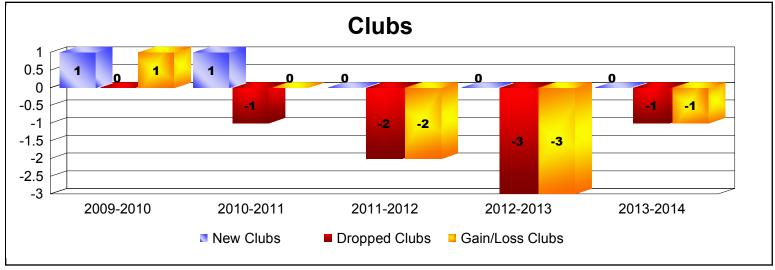
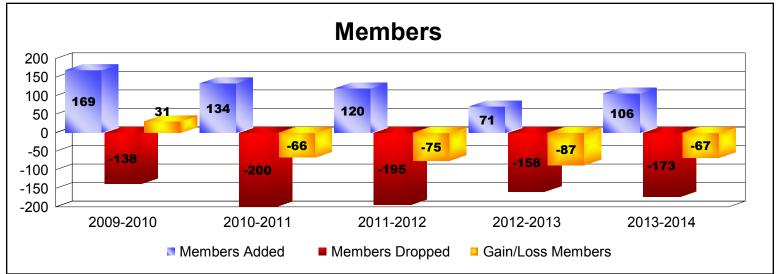
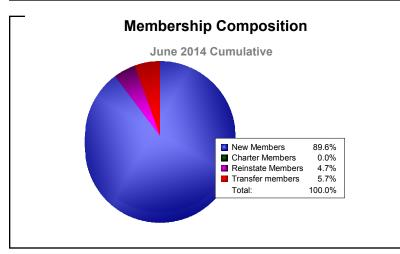
District 1 H

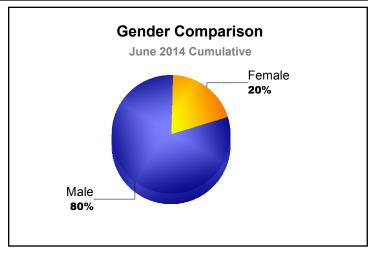
As of June 2014 Cumulative

Year	New Clubs	Dropped Clubs	Gain/ Loss Clubs	New Members	Charter Members	Reinstate Members	Transfer Members	Total Member Added	Total Members Dropped	Gain/ Loss Members
2009-2010	1	0	1	138	22	4	5	169	-138	31
2010-2011	1	-1	0	105	21	7	1	134	-200	-66
2011-2012	0	-2	-2	111	0	3	6	120	-195	-75
2012-2013	0	-3	-3	64	0	4	3	71	-158	-87
2013-2014	0	-1	-1	95	0	5	6	106	-173	-67
Average	0	-1	-1	103	9	5	4	120	-173	-53









MBR0065 Page 1 of 1 9/2/2014 12:28:10PM